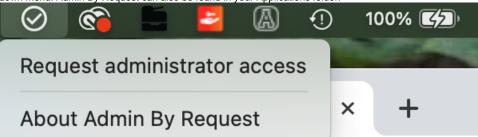
## Fix ASU Wifi after Password Change on macOS

After you change your password using the Password Manager, your Mac will sometimes have trouble reconnecting to the ASU wireless network. This guide will walk you through how to fix the connection and setup ASU wireless again.

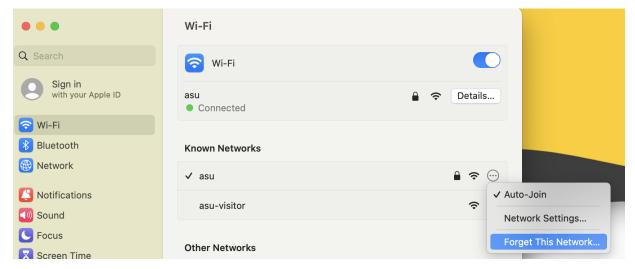
 \*\*Run Admin By Request from the circled check-mark icon in your menu bar and select the Request administrator access from the drop down menu. Admin By Request can also be found in your Applications folder.



2. Click on the Wi-Fi icon in the top right menu bar and select "Wi-Fi Settings..."



2. Under 'Known Networks,' click the three dots beside asu and then click "Forget This Network..."



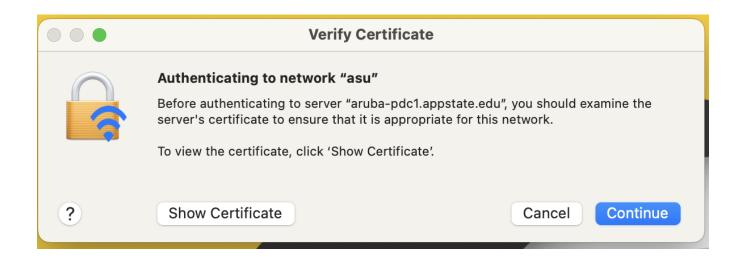
3. Enter your credentials and click OK to remove the network.



- 4. Return to the Wi-Fi icon in the top right of the menu bar and select 'Other Networks,' and then select asu.
- 5. Enter your AppState credentials and click **OK**.



6. Click Continue to verify the certificate. You should now be successfully reconnected to the asu wireless network.



## **Related Articles**

- Apple
- ARM Architecture macOS Update Notification Procedure
- How Jamf Connect Syncs Your Mac Password After a Password Change
- How to Configure ASU Wireless on macOS
- How to find System Information on macOS
- How to Login to Jamf Connect
- How to Map a uStor Folder on macOS
- How to Update 3rd-Party Software on macOS
- How to Update Software on macOS
- How to Upgrade macOS
- Mac Zero-Touch Setup Guide
- Nudge Notification for macOS
- Print Duplex/Double Sided on a Mac
- Requesting App Licenses for Managed Apple Devices
- Reset the Keychain using Self Service on macOS
- Save a File from Microsoft Word to a Google Shared Drive
- Saving a Document as a PDF on Mac
- Setting up Google Apps in Apple Mail, Contacts & Calendars on Mac OS 10.11
- Types of Updates on macOS
- Updating AppStore Applications in Self Service on Mac
- Using Self Service on a Mac
- What is FileVault
- What is Jamf Connect
- Windows and macOS System Updates and Patches

## **Search Knowledge Base**

## **Submit a Service Request**

We value your feedback! Click HERE to suggest updates to an existing article, request a new article, or submit an idea.